



REPORT OF SMALL BUSINESS PROGRAM

This report was developed and prepared by:

Dr. Jesus Amezcua, Assistant Superintendent for Business Services and

Dr. Edna E. Johnson, Assistant Director of Procurement Services

HCDE's Small Business Program

Introduction

The purpose of this report is to provide data analysis regarding the current procurement practices in relation to small businesses within Harris County and other areas. Suppliers are classified as Historically Underutilized Businesses (HUBs), Minority, Small Business Enterprise (SBEs), and/or Women-Owned entities. For the purposes of this report, the Procurement Services Division analyzed data for seventy-seven (77) HUBs, Minority, SBEs, and Women-Owned small businesses.

Overview

The Superintendent's purposeful intent is to support small business activity to maximize the fiscal resources in Harris County. The Procurement Services Division's primary goal is to procure goods and services in accordance with federal, state, and local guidelines, to promote ethical competition in its practice, and achieve the best value for the department.

Scope

The Procurement Services Division analyzed all disbursements processed by the HCDE Business Services Division via check or ACH for the FY2022 period beginning September 1, 2021, through August 31, 2022.

Methodology

The methodology included the following steps:

- 1. The Procurement Services Division exported all disbursements from PowerSchool eFinance (HCDE's ERP system) to identify data within the total scope of the report.
- 2. The initial analysis included coding each disbursement by type to eliminate expenditures to governmental entities, employee reimbursements (i.e., travel, mileage, etc.), and payments made to utility companies, and publicly traded businesses.
- 3. The second analysis included the identification of each small business to determine whether the supplier was classified as a HUB, Minority, SBE, Women-Owned, or multiple.

The Report Results

Based on the data, the following assumptions can be made for FY2022:

- 1. The total adjusted disbursements were \$33.6 million for FY2022 (see Figure 1).
- 2. Disbursements to small businesses for FY2022 totaled \$6.8 million or 20% (77 vendors)
- 3. Disbursements to Harris County small businesses totaled \$5.8 million or 17% (57 vendors)
- 4. Disbursements outside of Harris County totaled \$1 million or 2.9% (20 vendors)

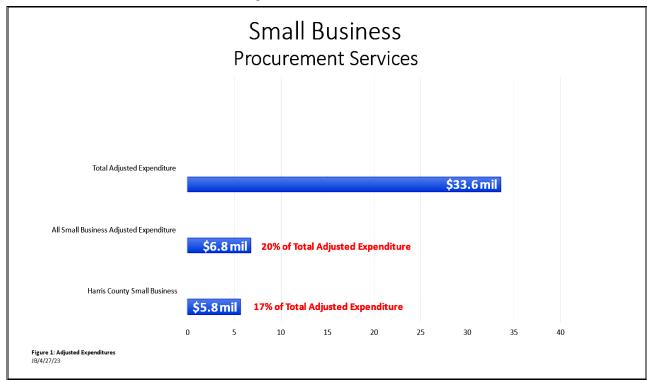
Ongoing Efforts

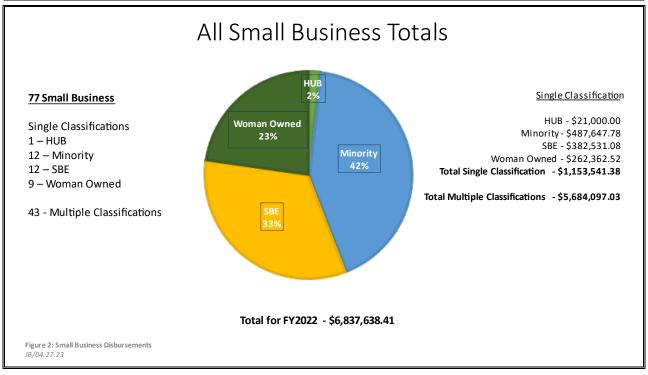
The Procurement Services Division continues to promote small businesses participation by:

- 1. Reaching out to small businesses through vendor fairs and trainings
 - a. Quarterly Vendor Outreach meetings
 - b. Annual Supplier Showcase (iPASS)
- 2. Cooperation MOU with Chambers of Commerce
- 3. Seek and promote small business participation through presentations at local, state and national conferences, and Chambers of Commerce at large.

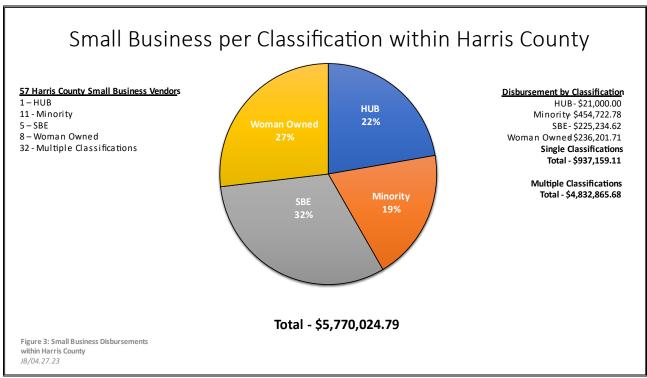
(Attached are the summary of charts for FY2022)

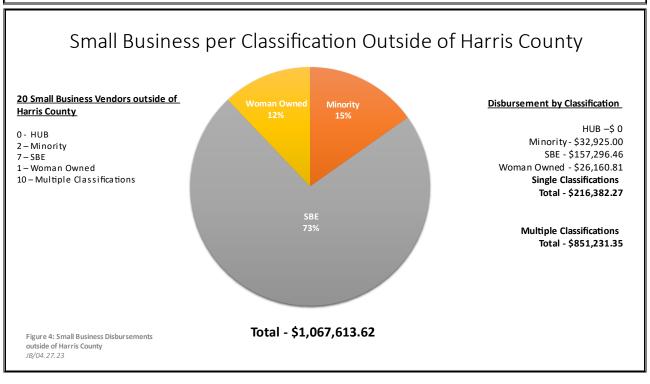
Summary of Charts for FY2022





Summary of Charts for FY2022





Addendum

Subcontractor Progress for Construction Projects



SMALL BUSINESS PROGRAM (SBP) - MONTHLY UPDATE FORM

Contractor: Paradigm Con	istruction	-		
Contract Amount (Prime C	Contractor): \$ 14,917,10	07		
Invoiced Amount (Prime (Contractor) To-Date: \$1	13 953 049 47		
	be completed and sign			Contractor's con
shall be attache	d to <u>each</u> invoice for pa	ayment submitted	to HCDE.	
List of SBP Subcontractors	Type of Work Performed	Subcontract Amount	% of Contract Effort	Dollar Amount Paid To-Date
Eagle Fabrication	Structural Steel	\$1,978,888.00	13.27%	\$1,981,671.00
Cypress Construction	Earthwork/Utilities	\$1,039,420.00	6.97%	\$891,645.40
Cypicas Constituction		\$1,007,738.00	6.76%	\$832,196.57
Tron Electric	Electrical	\$1,007,736.00		
	Electrical Plumbing	\$700,000.00	4.69%	\$644,948.35
Tron Electric				\$644,948.35 \$62,843.11
Tron Electric EDH Plumbing	Plumbing	\$700,000.00	4.69%	
Tron Electric EDH Plumbing Duke Systems	Plumbing Cabling	\$700,000.00 \$127,913.90	4.69% 0.86%	\$62,843.11
Tron Electric EDH Plumbing Duke Systems AVEX	Plumbing Cabling AV Systems	\$700,000.00 \$127,913.90 \$125,296.00	4.69% 0.86% 0.84%	\$62,843.11 \$59,818.43

Date: 3/31/23

Title: Project Manager___

Name (Print or Type): Justin Hennis_



SMALL BUSINESS PROGRAM (SBP) - MONTHLY UPDATE FORM

Project No./Titl	e: 2107 HCDE Highpoint East Middle School
Report Date:	04/06/2023
Prime Contracto	or: C.A. Walker Construction
Total Contract /	Amount (Prime Contractor): \$
Total Invoiced	Amount (Prime Contractor) To-Date: \$3,056,523.16
Instructions:	This form shall be completed and signed by an officer of the Prime Contractor's company and shall be attached to <u>each</u> invoice for payment submitted to HCDE.

List of SBP Subcontractors	Type of Work Performed	Subcontract Amount	% of Contract Effort	Dollar Amount Paid To- Date
Aggtech	Concrete	\$546,514	63.5%	\$347,360
New Dawn Enterprises	Roofing/Siding Panels	\$632,080	13.59%	\$85,953.81
Keane Fire & Safety	Fire & Safety Fire Extinguishers/Cabinets		67.59%	\$3,239
Vossler Plumbing	Plumbing	\$315,520	43.94%	\$138,626
M-Tech Electrical	Electrical	\$509,010	68.85%	\$350,495.15
Excavation Management INC Excavation and Fill		\$301,465	35.82%	\$107,982.50
Cypress Construction	Utilities	\$264,950	16.49%	\$43,703.31

Total Amount Paid to SBP Subcontractors to-date: \$1,407,596.37
Percent of SBP Subcontractor Participation to-date: 46.05%
(Total Amount Paid to SBP Subcontractors / Total Invoiced Amount To-Date)
Signature:
Name (Print or Type): Marcos Mendoza

Title: _	APM		
Date: _	04/07/2023	- CHIRICAN S. S.	



Subcontractor Progress Assessment Report

ABS East - Sovereign Builders dba Construction Ltd

Subcontractor		Subcontract Amount		Total Amount		
				Paid to Date		
Commercial Flooring	\$	190,000.00	\$	164,350.00		
Quality Security	\$	273,270.99	\$	259,815.95		
MS Glass	\$	168,065.00	\$	147,834.00		
TX Underground Utilities	\$	1,262,826.34	\$	1,126,328.70		
TX Premier Drywall	\$	134,634.00	\$	118,007.19		
SB Subcontractor Total	\$	2,028,796.33	\$	1,816,335.84		
Contract Amount	\$	12,348,500.00				
Participation Percentage		16%				
Percentage Paid		90%				

Subcontractor Payments

Commercial Flooring

12/26/2022 \$164,350.00

Quality Security 9/14/2022 \$ 217,638.67 10/7/2022 \$ 42,177.28 2/3/2023 \$ 34,755.17

MS Glass					
4/7/2022	\$	43,200.00			
8/18/2022	\$	18,045.00			
9/8/2022	\$	50,220.00			
11/4/2022	\$	23,085.00			
12/21/2022	\$	8,604.00			
2/8/2023	\$	2,430.00			

TX Underground Utitlites

1/26/2022 \$ 56,923.20 3/2/2022 \$ 54,903.60 3/3/2022 \$ 86,040.90 4/7/2022 \$ 14,895.00 6/6/2022 \$ 709,018.20 6/22/2022 \$ 27,081.00 6/28/2022 \$ 18,664.54 9/8/2022 \$ 26,937.00 11/16/2022 \$ 74,520.27 12/21/2022 \$ 57,888.00

TX Premier Dryall

10/7/2022 \$ 45,939.15 11/4/2022 \$ 13,095.75 12/21/2022 \$ 58,972.29 1/31/2023 \$ 4,074.45